





APPEARANCE.

Supercar looks in an extended edition design which promotes speed, power and modern technology.

PERFORMANCE.

Engineering excellence, light weight, acceleration and top speed aim to seek a satisfying driving experience.

VALUE.

Supercar tailored to meet customer expectations. Compared to its category, the value exceeds money to reach excellence.

EXTERIOR —

Ultra-bright LED headlights that increase visibility for the driver.






Ultra-bright standard LED tail-lights with all-in-all functionality.

Seagull doors give the nostrum E.E. a sporty looks.





The dome represents the identity of our QUDS production line and operates as an air intake to support the cooling system.



BLACK & RED METALLIC



BLACK & WHITE METALLIC



MATTE BLACK
& COPPER



CANDY RED & WHITE METALLIC



CANDY RED



TECHNO BLUE & BLACK METALLIC



STATE GRAY& BLACK
METALLIC

COLOR SELECTION.

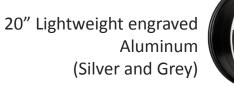
View our list of QUDS Nostrum E.E. different paint colors. Customization is subject to approval and additional charges.



20" Lightweight Aluminum (Black, Gold)




20" Forged Lightweight Aluminum (Metallic Grey, Gold)





20" Lightweight Aluminum (Silver)



CLEARANCE.

125 mm clearance from the lower end of the vehicle is set to avoid scraping against surface obstacles and damaging the underbody.

BOLDNESS.

Nostrum forceful look with exclusive lines and curves represents the competitive performance in its class.





Sporty yet comfortable bucket seats.

Spacious cabin with wide legs room and a separating console.



Our curved bottom steering wheel serves the purpose of having a sports grip to enhance vehicle control with additional shortcut buttons.



Elegantly designed console with high end finishing and materials.

16" touch screen with full control over the vehicle.

LEATHER COLORS







COLA



STITCHING TYPES















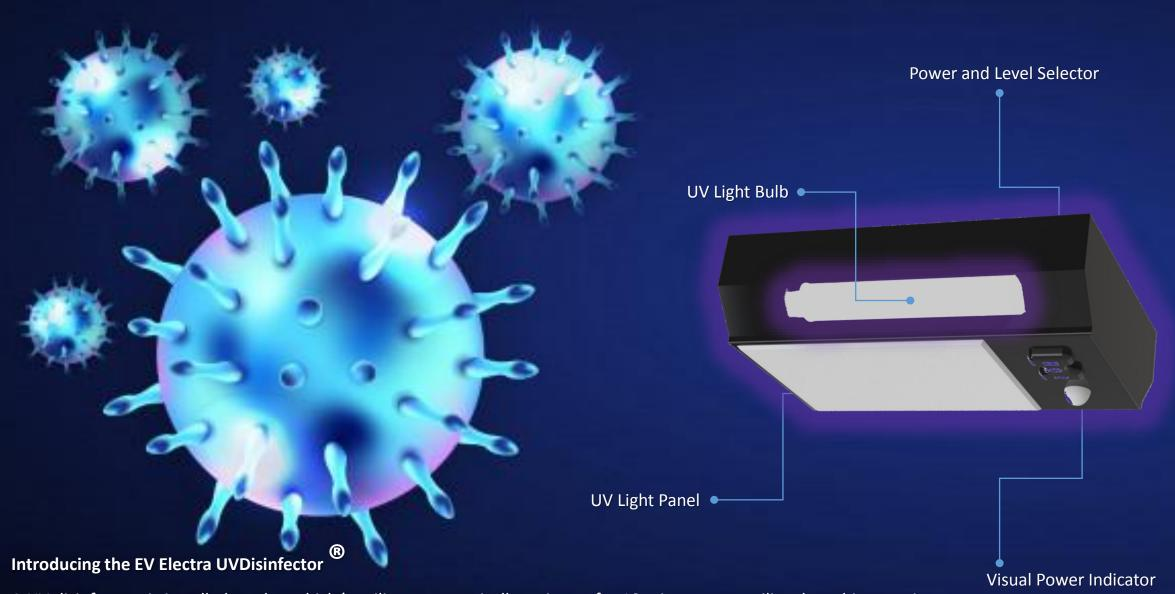


UPHOLSTERY SELECTION.


COFFEE

High quality leather and stitching types with many colors that target different styles.

INTERIOR _____ A CAR THAT DISINFECTS ITSELF!



A UV disinfectant is installed on the vehicle's ceiling, automatically activates for 10 minutes to sterilize the cabin once it senses non activity after locking the car. Settings can be controlled via Electra application installed on your smart phone.



RANGE.

QUDS Nostrum E.E. travels up to 800 KM on a full charge depending on the selected drive mode and other circumstances.

Characterized by the longest range for a super electric car.

CHARGING.

Equipped with a built-in charger and a universal plug which make it compatible to all charging stations.

20-30 minutes to fast charge your battery from 20% to 80%.

AERODYNAMICS.

Designed to have more pronounced effect on the acceleration, top speed, battery efficiency and handling.

Using angled lips and air intakes create high pressure, increasing the down force and stability of the vehicle.

AUTO HOLD SYSTEM.

A component of the electronic brake system which, once activated, will automatically hold the brake pressure applied and released once the throttle pedal has been nudged.

CRUISE CONTROL.

Electronic system that provides automatic speed control to enable the vehicle to maintain constant selected speed.

PARKING SENSORS.

Functions as a detector of obstacles in the front or rear. The system automatically activates while parking vour vehicle.

CAMERA SYSTEM.

degrees camera technology provides real-time view of the area surrounding your car. This security feature is accessible from the Electra application installed on your smart phone.

DAYTIME RUNING LIGHTS.

DRL is a lighting system that keeps the lights on upon ignition.

The purpose is to increase the visibility of your car.

BLIND SPOT DETECTION.

Sensors mounted on the side mirrors to cover blind spots in the area alongside the vehicle. This feature is responsible for reducing risks of accidents during lane changes.



The Skateboard Chassis on the QUDS Nostrum (E.E.) includes the powerful braking system, a push-rod suspension that can be seen on the high-end exotics & race cars, the cooling system, the dual permanent magnet motors, and the battery pack in the middle.

According to the specification, the range of its lithium floor-mounted battery pack combined with the regenerative braking system that the car will be equipped with should last a 500km-800km range per charge, depending on the mode of driving (Performance mode/Range mode), the all-wheel-drive mode or just rear-wheel-drive mode.













	Range Per Charge (km)	600-800
	Vehicle Grade	Extended Edition Coupe
	Drive Power Type	pure electric
ECS	Body Structure	Carbon fiber body panels bolted on superlight alloy chassis
SP	Gearbox Type	single grade deceleration
Z¥.	Thermo Management	intelligent battery temperature management system
GENERAL SPECS	Energy Regenerative System	energy regenerative ≥30%
	Fast Charge	20-30 minutes
	Slow Charge [h]	<= 8 hours
	Acceleration 0-100 km/h[s]	3
	Top Speed [km/h]	260
	Overall Warranty	5 years or 100,000 KM with a possibility of 2 years extension
	L×W×H [mm]	4830x2140x1370
ZE	Wheelbase [mm]	3000
I S I	Passenger	4
OVERALL SIZE	Curb weight [kg]	1200
	Luggage Space [L]	Back 170 / front 40
	Front Tire Size	265/35-20
	Rear Tire Size	265/35-20
	Min Ground Clearance [mm]	125

Σ		
CHASSIS SYSTEM	Drive Type	2WD / 4WD
	Type of Front Brake	Vented disc
	Type of Rear Brake	Vented disc
	Steering	Electric Power Steering (EPS)
	Aluminum Wheel Rims	Light-weight forged Aluminum
POWER SPECS		
	Gearbox Type	single grade reducer
	Max Motor Power [kW]	180 Kw x 2 (Dual motor)
	Battery Capacity [kwh]	90
	NEDC Range per Charge [km]	650

SKYLINK	LCD Screen for Central Panel	16-inch touch screen
	Driving Computer	✓
	Navigator Online	✓
	Hotspot	✓
	Smart Location	✓
	Intelligent Remote Control	✓
	Voice Control	✓
	Bluetooth	✓
	Travel Recorder	✓

	SPECS		
		ABS	✓
AF		Rear Child Seat Interface	✓
当		Front Seat Belt limit	-
		Pre-Tightening of Front Seat Belt Limit	✓
VE		Front Seat Belt Height Adjustable	✓
		Seat Belt Alert Not Fastened	Front row
0	CHARGING	On Board 220V Power	✓
		On Board 12V Power	✓
		220V Power Output	✓
		Phone Charger	✓
		Fast Charging Connector	✓
		Slow Charging Connector	✓
	щ	Cruise Control	✓
NG	Á	AUTO HOLD	✓
DRIVING		Front Parking Radar	✓
DR		Rear Parking Radar	✓
		Reverse Image	Panoramic image
		Driving Mode Selection	✓

INTERIOR SPECS		
	Interior Atmosphere Lamp	✓
	Front Head Courtesy - Sun Visor	✓
	Leather Steering Wheel	✓
	Multi-Function Steering Wheel	✓
	Front Auto AC	✓
RIO	Back Row AC Outlet	✓
뿔	Reading Lights on Roof	front/back
=	UV Disinfectant	✓
	Air Outlet in Armrest Box	✓
	Front Deck	✓
	Carpet	✓
	Seats Material	Leather
	Driver Seat Adjustment	Electric
	Co-Driver Seats Adjustment	Electric
S	Adjustment Way of Driver Seat	✓ back rest inclination
SEATS SPECS		√ height and low adjustment
		✓ front back
E	Adjustment Way of Co-Driver Seats	✓ back rest inclination
S	Adjustifient way of co-briver seats	√ front back
	Angle Adjustment of Back Seats	✓
	Front Central Armrest	✓
	Back Central Armrest	✓
	Cup Tray Back Row	✓

EXTERIOR SPECS

Front Headlight	LED
LED Daytime Headlight	\checkmark
Automatic Headlight	\checkmark
Front Fog Light	LED
Steering Auxiliary Light	\checkmark
Electric Adjustment of Headlamp Height	\checkmark
Front and Rear Electric Windows	\checkmark
Electric Window Clamp Device	\checkmark
Electric Adjustment of External Rearview Mirror	\checkmark
Automatic Heating of Outside Rearview Mirror	\checkmark
Automatic Folding of External Rearview Mirror	\checkmark
Glare Proof Interior Rearview Mirror	\checkmark
Back Tinted Glass (Grey Color)	\checkmark
Front Boneless Wiper	With sensor
Body Metallic Paint	\checkmark
Decoration of Front Bumper Lower Edge	\checkmark
Central Lock	Remote control central lock
Intelligent Koy	√ keyless entry
Intelligent Key	√ keyless start





DON'T DREAM IT, DRIVE IT

EV ELECTRA

Airport Road to Hazmieh, Hadat, Beirut, Lebanon

+961 76 569 999

info@evelectra.com

www.evelectra.com

